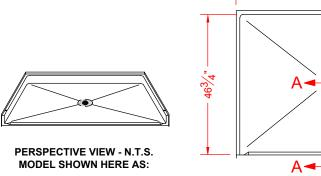
MODEL: P6048B1B.V2*

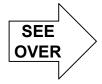
BARRIER FREE





*ALL ACCESSORIES OPTIONAL


30"



Features:

- -Molded, one-piece gelcoat/fiberglass shower pan
- -Available in various threshold heights
- -On all Threshhold, heights 1-1/4" or shorter, no mud set is required, but an epoxy adhesive kit is supplied
- -On all threshhold, heights 1-1/2" or taller, no mud set is required

*OTHER THRESHOLD HEIGHTS AVAILABLE UPON REQUEST



* - SEE BACK FOR DETAIL SECTIONS

PRODUCT SPECIFICATIONS:

-Single-piece shower pan shall be constructed of gelcoat/fiberglass -Rough-In: Stud opening + 1/4"-0" Nominal Dimensions.

C.S.I. FORMAT SPECIFICATION TEXT AVAILABLE

PRODUCT INFORMATION:

-Colors: White as standard, others to match any major fixture manufacturer, also available with sprayable solid surface in many colors

OPTIONAL ACCESSORIES:

INSTALLED BY OTHERS:

- -T-shaped rubber WaterStopper kit -Semi-permanent threshold adaptor
- -No-caulk brass drain

CODES:

<u>Designed and manufactured in compliance with</u> the following standards and codes:

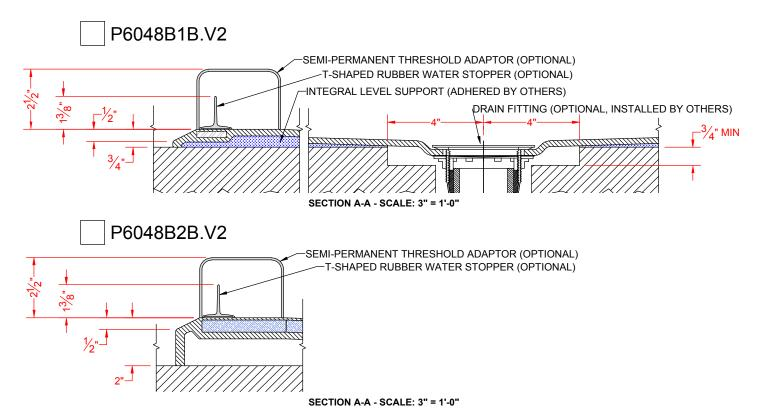
- -ANSI Z124.2 Standards for Plastic Showers
- -IPC International Plumbing Code
- -UPC Uniform Plumbing Code
- -ICC/ANSI A117.1-2009 Type B

NOTICE OF LIMITATION:



We reserve the right to make revisions without notice in the design of fixtures or in packaging unless this right has specifically been waived at the time the order is accepted.

page 1 of 2



OTHER THRESHOLD HEIGHTS AVAILABLE UPON REQUEST